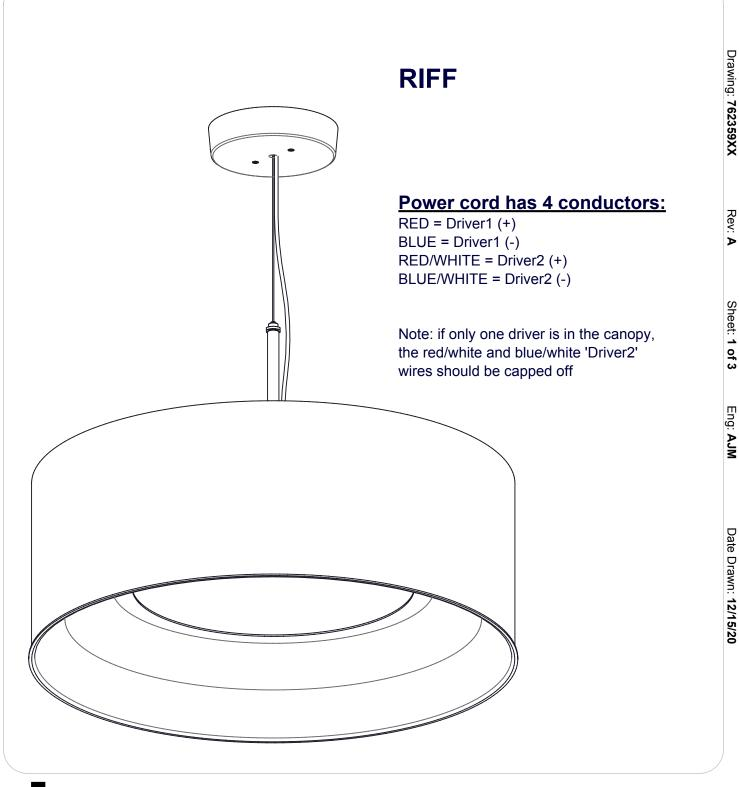
## INSTALLATION INSTRUCTIONS

CP4420, CP4422, CP4424 Model: RIFF Fixture Family: Document Description: Installation Instructions for

LED Series Luminaires





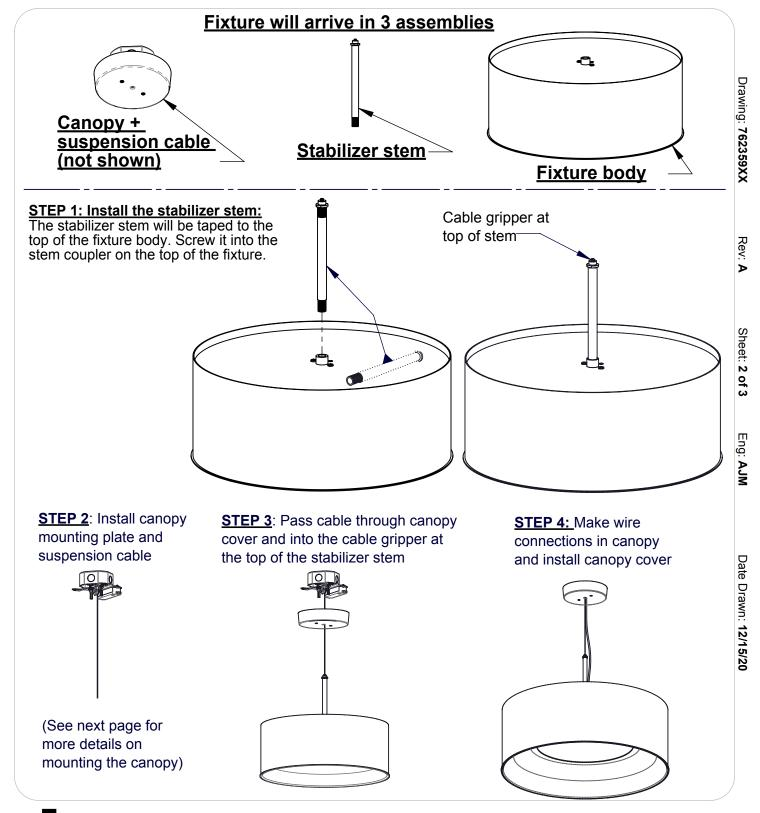
- When using electrical equipment, basic safety precautions should always be followed, including the following:
  Read all instructions carefully before installing and save for future use.
  Make sure all connections are in accordance with the National Electrical Code and local regulations.
  To avoid possible electric shock, be sure the power supply is turned off before servicing or installing the fixture
  Service should be performed by qualified personnel.
  These instructions may not cover all details or variations. If additional information is needed, please contact Visa Lighting.

## INSTALLATION INSTRUCTIONS

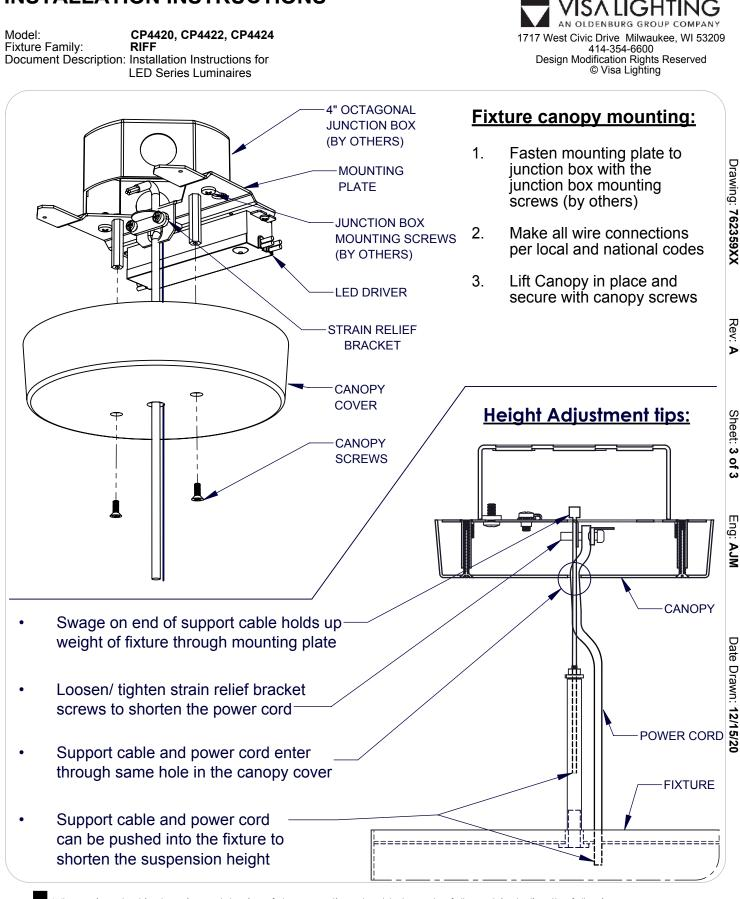
CP4420, CP4422, CP4424 Model: RIFF Fixture Family:

Document Description: Installation Instructions for LED Series Luminaires

## **SALIGHTING** OLDENBURG GROUP COMPANY 1717 West Civic Drive Milwaukee, WI 53209 414-354-6600 **Design Modification Rights Reserved** © Visa Lighting 2016



- When using electrical equipment, basic safety precautions should always be followed, including the following:
  Read all instructions carefully before installing and save for future use.
  Make sure all connections are in accordance with the National Electrical Code and local regulations.
  To avoid possible electric shock, be sure the power supply is turned off before servicing or installing the fixture
  Service should be performed by qualified personnel.
  These instructions may not cover all details or variations. If additional information is needed, please contact Visa Lighting.



When using electrical equipment, basic safety precautions should always be followed, including the following:

Read all instructions carefully before installing and save for future use.
Make sure all connections are in accordance with the National Electrical Code and local regulations.
To avoid possible electric shock, be sure the power supply is turned off before servicing or installing the fixture
Service should be performed by qualified personnel.
These instructions mat cover all details or variations. If additional information is pooled a place contact V

<sup>•</sup> These instructions may not cover all details or variations. If additional information is needed, please contact Visa Lighting.